



Yoghurt

For the student

Anu Parts

Mare Kallas









CONTENT BASED TEACHING + PLURILINGUAL/CULTURAL AWARENESS CONBAT YOGURT

YOGHURT

Δnu	Parts	& Ma	ro Ka	llae
Allu	raits	ox ivia	IE Na	เมลร

1. SOME INFORMATION ABOUT YOGHURT

Grouping: \$\mathfrak{P} - \mathfrak{P} - \mathfrak{

WORKSHEET 1: TUNE IN TASKS

1. Speaking activity: Me and Yoghurt

In pairs talk about your yoghurt biography for 2 minutes. Use the word yoghurt in your mother tongue. Then get ready to report to the class what you learnt about your partner's yoghurt experience/attitude etc.

The whole class then brainstorms about yoghurt. Write the ideas on the board.

2. Reading

a. Skim the following text individually and choose your favourite word related to yoghurt. In groups share your word and explain why you like it. Try to make a sentence with that word.

Translate the word into your mother tongue and any other languages you know within your group.

Yoghurt	



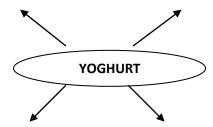


YOGURT

Yoghurt is a dairy product. It is produced by the fermenting action of live bacteria. In yoghurt this bacteria is either *Lactobacillus bulgaricus* (called *L. bulgaricus*) or *Streptococcus thermophilus* (called *S. thermophilus*). The fact that the bacteria are live is critical to the formation of yoghurt. It is the activity of the live bacteria that converts the lactose (a form of sugar) in the milk into lactic acid, which in turn, because of its acidity, reacts to cause the proteins in the milk to solidify (or at least thicken).

Some yoghurts are then pasteurised to kill the bacteria before they are sold. The container will be marked to indicate whether there are live bacteria present. Most people prefer the live bacteria versions for health reasons. 100 grammes of yoghurt cancontain 10 billion live bacteria.

Organize the information about yoghurt.



Discuss the categories in groups of 4. Add more arrows (for more categories) if necessary.

b. Read the following text about the history of yoghourt. In groups. Replace 10 words by the equivalent word in your mother tongues. Give the changed text to next group and ask them to name the used languages.





HISTORY OF YOGHURT

The first evidence of yoghurt being eaten dates back to 2500 BC.

Certainly the first yoghurt was discovered accidentally, with milk being left too long in the sun or a warm place. How long it took before somebody discovered that the rancid milk had become a tasty dessert is less clear...

It is probable that the climate in India, Asia and southern Europe was responsible for yoghurt being found there long before more cool climates. It has also been suggested that the nomadic Bulgars perhaps found yoghurt spontaneously produced on their goatskin bags, and brought it to Europe with them in the second century AD.

Yoghurt remained in India, Asia and southern and central Europe for the next couple of thousand years, little known in the rest of the world.

In the early 20th century the suggestion arose that Bulgarian peasants owed their long and healthy lives to the substantial amounts of yoghurt they ate, which was the first step towards yoghurt conquering the world.

The second step was a business called Danone, the first commercial yoghurt producer. Started in 1919, and still a very successful company to this day (better known under the Dannon name in North America) the company successfully launched yoghurt on the world.

3. Language structures

Finish the sentences. Use the information from the texts.

	If you pasteurise yoghurt, the bacteria will		
If you prefer live bacteria versions of yoghurt,			
	some milk hadn't been left in the sun/a warm place too long,		
	The proteins in the milk would not thicken unless		

Form 2-3 conditional sentences on your own (related to the topic).



CONTENT BASED TEACHING + PLURILINGUAL/CULTURAL AWARENESS CONBAT YOGURT

4. Vocabulary

Match the following definitions with the words from the text

Connected with milk (adj)	
Changing chemically through the action of organic substances (noun)	
Become firm, hard (verb)	
Heat milk to certain temperature and then chill it in order to kill harmful bacteria (verb)	
Tasting and smelling bad because of staleness (adj)	
a farmer (noun)	
Put into action, set going (verb)	
Substance found in meat, eggs etc that is an important body-building part of the diet of humans and animals (noun)	
Change from one form or use of another (verb)	
Large in amount (adj)	



2. MAKING YOGHURT

Grouping: 4-44

WORKSHEET 1

1. Promoting yoghurt

Read the advertisements on different yoghurts. Which qualities and characteristics are focused on? Make a list of 10 keywords.

http://www.stonyfield.com/OurProducts/

2. Writing: It's me – the yoghurt

Use your mother tongue word for yoghurt and write about your

- past (when and how were your born?)
- present (how were your produced?). You may also concern marketing, advertising, promoting
- future (what will you be like?)
- 3. Practical work

Read the instructions on http://www.eatyoghurt.com/yoghurtmaking.php.

In pairs:

- a) discuss the steps of making yoghurt and explain the necessity of every step;
- b) add graphic information (symbols, drawings, photoes etc) to make the information more comprehensible.





CONTENT BASED TEACHING + PLURILINGUAL/CULTURAL AWARENESS CONBAT YOGURT

Yoghurt is formed by the bacterial fermentation of milk. It can be made from any milk, but cow's milk is				
usually used. Bacteria cause the sugar in the milk to ferment. That produces lactic acid. This then reacts				
with the protein in the milk to form yoghurt.				
Explanation	Graphic information			
	acteria in the milk), then allow it to cool to about 45 degrees.			
- , -	ilk has cooled sufficiently, because the heat will kill the good			
bacteria.				
Explanation	Graphic information			
Now add the pot of live yoghurt and stir it. Then pour the mixture into the cups supplied with your yoghurt-				
maker machine or similar glass pots etc. and keep warm according to the method you have chosen.				
Explanation	Graphic information			
The process of yoghurt making takes 8-10	hours: too short and the yoghurt will be of a less thick			
consistency; too long and the curds and whey start to separate.				
Explanation	Graphic information			
The yoghurt will last several days in the fridge. Any flavouring, fruit or sugar can be added at the time of				
serving rather than straight after manufacturing it.				
Explanation	Graphic information			

- 1. Make as many inquiry questions as you can in 3 minutes' time.
- 2. Compare the questions in pairs or groups of 4 and choose the most interesting one. Ask opinion and advice from your teacher.
- 3. Plan the laboratory work according to your question and the instruction.



YOGHURT AND BIOTECHNOLOGY

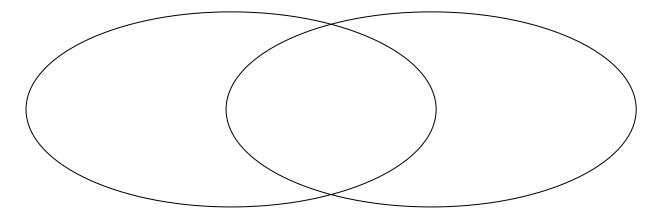
Timing: 45 min

Grouping: 44-444

WORKSHEET 1

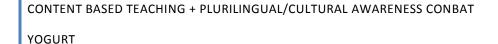
1. Comparison

Search the Internet and make a list of other fermented milk products (kefir, cheese, sour cream...). Compare (the production of) two different milk products. Draw a Venn diagram to chart similarities and differences. One of the possible websites that can be used: http://benm.myweb.uga.edu/.



2. Reading

In pairs, read the following text about cottage cheese.





COTTAGE CHEESE

Cottage cheese is a <u>cheese curd</u> product with a mild flavor. It is drained, but not pressed so some <u>whey</u> remains and the individual curds remain loose. The curd is usually washed to remove interesting acidity giving *sweet curd* cheese. It is neither aged nor coloured. Different styles of cottage cheese are made from milk with different fat levels and in small curd or large curd preparations. Cottage cheese that is pressed becomes <u>hoop cheese</u>, <u>farmer cheese</u>, <u>pot cheese</u> or <u>queso blanco</u>.

Cottage cheese may be eaten straight. It is also eaten with fruit, with fruit puree, on toast, in green salads or as an ingredient in recipes like jello salad and various desserts. It can be used to replace grated cheese or ricotta cheese in most recipes (such as lasagna).

The term "cottage cheese" is believed to originate from simple cheese being usually made in cottages from any milk left over after making <u>butter</u>. The term was first used in 1848.

The curd size is the size of the "chunks" in the cottage cheese. The two major types of cottage cheese are small curd, high-acid cheese made without <u>rennet</u>, and popular large curd, low-acid cheese made with rennet. Rennet is an enzyme that speeds curdling and keeps the curd that forms from breaking up. Adding it shortens the cheese making process, resulting in a lower acid and larger curd cheese, and reduces the amount of curd poured off with leftover liquid (the <u>whey</u>). Sometimes large curd cottage cheese is been called "chunk style".

Cottage cheese is popular among <u>dieters</u> and some <u>health food</u> devotees. Cottage cheese is a favorite product among <u>bodybuilders</u> and weightlifters for its high content of <u>casein</u> protein while being relatively low in fat.

- a) Underline all the different kinds of cheese mentioned in the text.
- b) Using information from the internet describe these products in brief.
- c) Name the underlined words in the text in different languages.
- Speaking: a drama activity

Your school has been asked to help with a yoghurt campaign. In groups, prepare a sketch about how yoghurt can be advertised during lunch breaks. Introduce your ideas or act them out in the class. Use as many languages as you can and try to make yourself understood.